Existing PIKEPASS Sticker

If there is an existing PIKEPASS Sticker on the windshield, you may reuse it by calling 1-800-745-3727 to activate it. If you do not wish to reuse the PIKEPASS Sticker, simply remove it. You can remove the PIKEPASS Sticker by starting at the cut corner and peeling it away from the windshield. After removal, clean any adhesive residue using an alcohol based glass cleaner.

Once removed, the PIKEPASS Sticker cannot be reused.



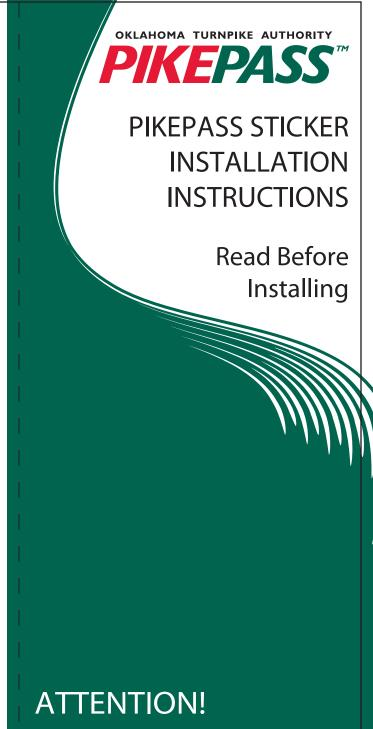
For your nearest PIKEPASS location, go to www.pikepass.com or call 1-800-745-3727

Visit www.pikepass.com for detailed information on:

- Special Vehicles
- Sticker Installation
 Instruction Video

CONTACT US

PIKEPASS Customer Service Center 4401 W Memorial Rd, Ste 130 Oklahoma City, OK 73134-1722 Phone: 1.800.745.3727 Fax: 405.751.5248 E-mail: pikepass@pikepass.com



PIKEPASS STICKERS CANNOT BE

USED ON MOTORCYCLES!

READ THIS FIRST!

- You MUST correctly and permanently install the PIKEPASS Sticker on the windshield before traveling on Oklahoma turnpikes.
- 2. DO NOT attach the Sticker to your sun visor or any temporary location.
- 3. Once removed, the Sticker CANNOT be reused.
- If your windshield is metalized, visit our website or contact us for more detailed information on Special Vehicles.

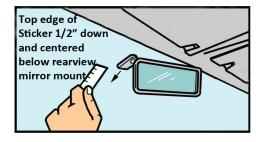
Choose the mounting location that applies to your vehicle from the illustrations below. Clean and dry the area before installing. Install when temperature is above 50°F (10°C). In colder climates, warm windshield with heater or defroster.

The PIKEPASS Sticker CAN be mounted near, but not touching, other out-of-state toll tags.

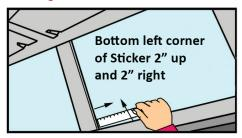
Mirror Mounted on Header

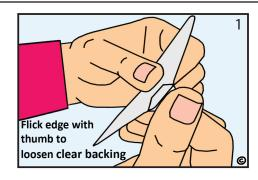


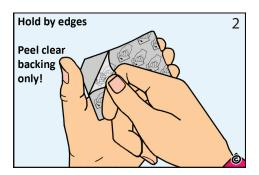
Mirror Mounted on Windshield

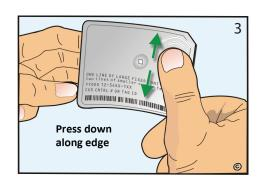


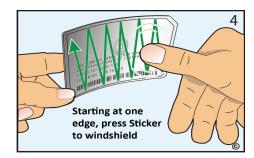
Large Truck, No Rearview Mirror











Use This Ruler

REMOVE ALL AIR BUBBLES FROM UNDER STICKER, OR IT MAY NOT WORK.